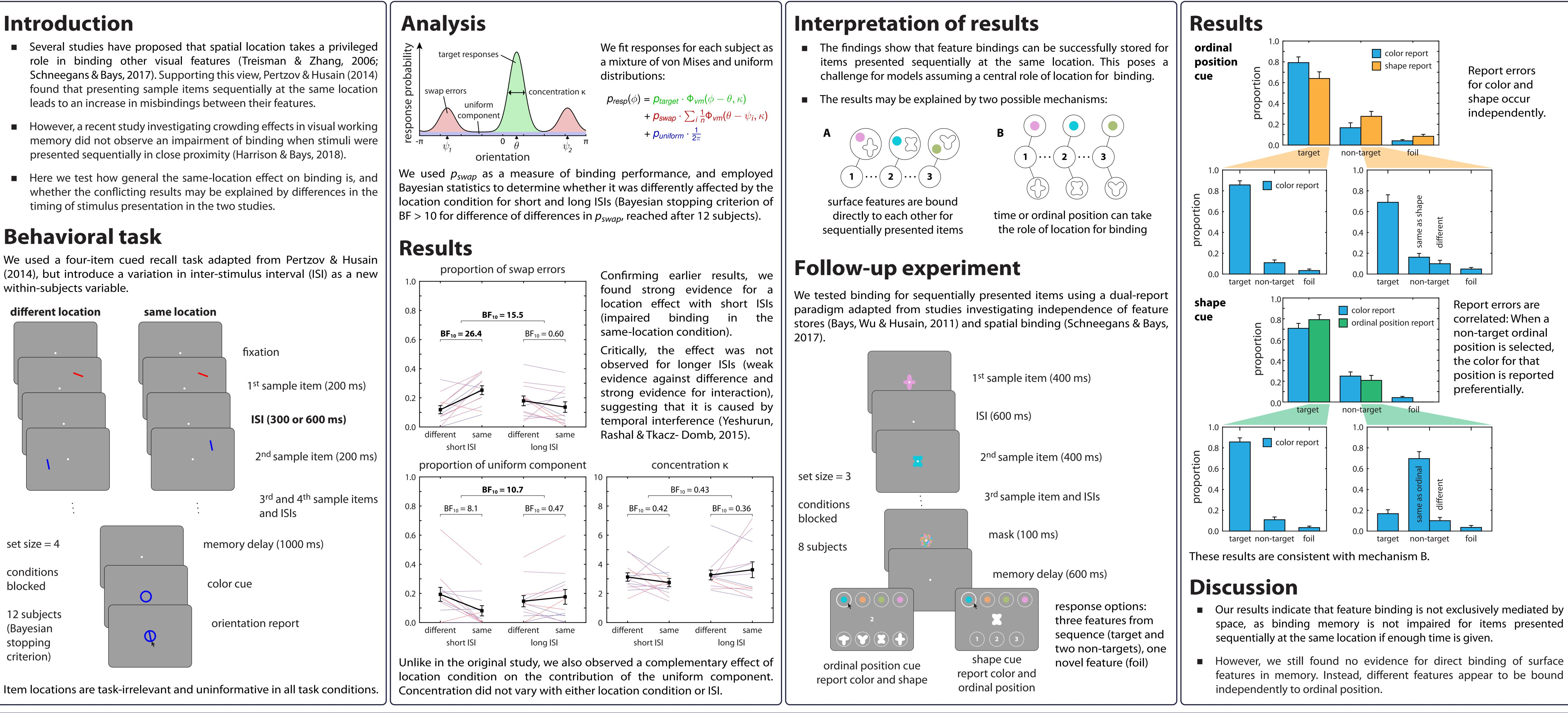
Working memory for sequentially presented objects does not rely on location to bind features Sebastian Schneegans, William J Harrison & Paul M Bays powered by

University of Cambridge, Department of Psychology, Downing St, CB2 3EB, U.K.

- leads to an increase in misbindings between their features.
- presented sequentially in close proximity (Harrison & Bays, 2018).
- timing of stimulus presentation in the two studies.

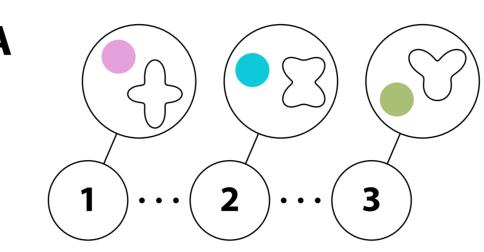


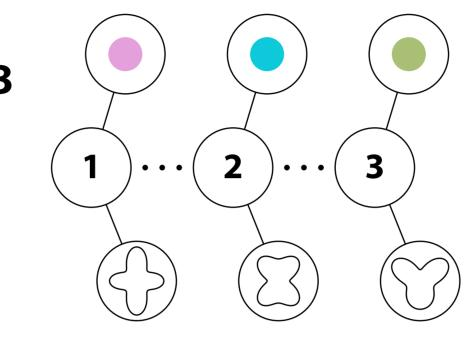
Email: ss2361@cam.ac.uk *Download a copy from* www.bayslab.com

References

- Bays, P. M., Wu, E. Y., & Husain, M. (2011). Storage and binding of object features in visual working memory. *Neuropsychologia*, 49(6), 1622-1631.
- Harrison, W. J., & Bays, P. M. (2018). Visual working memory is independent of the cortical spacing between memoranda. Journal of *Neuroscience, 38*(12), 3116-3123.
- Pertzov, Y., & Husain, M. (2014). The privileged role of location in visual working memory. *Attention, Perception, & Psychophysics, 76*(7), 1914-1924.
- Schneegans, S., & Bays, P. M. (2017). Neural architecture for feature binding in visual working memory. Journal of Neuroscience, 37(14), 3913-3925.
- Treisman, A., & Zhang, W. (2006). Location and binding in visual working memory. *Memory & Cognition, 34*(8), 1704-1719.
- Yeshurun, Y., Rashal, E., & Tkacz-Domb, S. (2015). Temporal crowding and its interplay with spatial crowding. *Journal of vision, 15*(3), 11-11.







UNIVERSITY OF CAMBRIDGE

This research was supported by the Wellcome Trust